

# **RESOURCE GUIDE FOR ZONES 25 & 26**



The Resource Guide for Zones 25 & 26 is not an official Rotary publication but a resource compiled by your Senior Annual Giving Officer to assist you with accessing Rotary tools.

Note: all <u>blue underlined</u> text in this document are hyperlinks to online resources.

DOWNLOAD GUIDE

WATCH VIDEO

**EMAIL FEEDBACK** 

Table of Conten	ts
Chapter 1: Fundraising	Page
Achieving Success	2-3
Rotary Direct	4
<b>Chapter 2: Recognition</b>	Page
Paul Harris Society	5
Individual Donors	6-7
Club Banners	8
Foundation Recognition Points	9
Chapter 3: Reports	Page
Using Foundation Report Guides	10
Fundraising Reports	11
My Rotary & Rotary Club Central	12
<b>Chapter 4: Resources</b>	Page
Hyperlinks	13
Zone Foundation Team Rotarians	14
World Headquarters Staff	15
Rotary Support Center	



### Finding the latest version of this guide:

- 1. Visit <u>www.zone2526.org</u>
- 2. Click on "TRF" at the top of the page
- 3. Click on "TRF Resource Guide (Zones 25 & 26)" on the top right
- 4. Save to your desktop.

1

## FUNDRAISING: ACHIEVING SUCCESS

### 1. Give first & lead by example.

"Give generously to create a better world" is what Knight Kiplinger suggests in his article "<u>Eight Keys to</u> <u>Financial Security</u>." Kiplinger writes, "Your own financial security depends far more than you may think on the financial, physical and spiritual health of others in your community, our nation, our world. When you share your good fortune by donating your money, time and talent to charity, you help create a stronger economy and a healthier, safer world."

Your contributions help us strengthen peace efforts, provide clean water and sanitation, support education, grow local economies, save mothers and children, and fight disease. The <u>Every Rotarian Every Year</u> initiative asks every Rotarian to support The Rotary Foundation every year. In addition to contributing to the Annual Fund on a regular basis, members are encouraged to get involved in a Foundation project or program. Consider joining the Paul Harris Society and give joyously to the Foundation and be personally fulfilled knowing that your gift is *doing good in the world*.

<u>Contribute now</u> • <u>Sign up for Rotary Direct</u> • <u>Join the Paul Harris Society</u> • <u>Join the Bequest Society</u>

### 2. Acknowledge previous giving and say thanks.

People like to be <u>thanked</u> when they do nice things including donating to Rotary. Rotarians who feel that their time and money is well spent will continue volunteering with Rotary and giving to The Rotary Foundation. Rotarians who feel their contributions are appreciated are more likely to contribute again and often times increase the level of their donations. Here are some sample presentation remarks.


Recognition webpage • Recognition & Transfer Request Form • Using Recognition Points Handout

### **Presentation Remarks**

Foundation Giving: <u>Paul Harris Fellow</u> | <u>Multiple Paul Harris Fellow</u> | <u>Paul Harris Society</u> | <u>Major Donor</u> Planned Giving: <u>Benefactor</u> | <u>Bequest Society</u> • Club Banner: <u>100% Paul Harris Fellow Club</u>

\*Learn about individual recognition opportunities on pages 6-7 and club recognition opportunities on page 8.

### 3. Educate and inspire others to give. Resources to Educate



Create a culture of giving by educating Rotarians, Rotaractors and Interactors about our impact. The best way to reach our members is through visiting them at their club. Storytelling can help create connections and <u>inspire</u> people to give generously. Testimonials from donors, beneficiaries and grant participants can be very powerful. I believe that once donors realize the impact of their contribution, they will give more. Giving testimonials are excellent tools that not only educate but inspire others to become donors or increase their gifts.

<u>Rotary Giving Works</u> • <u>Successful Grants</u> • <u>Centennial Brochure</u> • <u>Reference Sheets</u>

<u>Tell Your Rotary Story</u> • <u>Storytelling</u> • <u>Rotary Focus Works</u> • <u>Rotary Giving Works</u>

Weekly: <u>Thoughts</u> | <u>Messages</u> • <u>Advertisements</u> • Publications: <u>List</u> • Newsletters: <u>Subscribe</u>

### Videos to Inspire Giving

Note: Use these instructions for downloading Rotary Videos from www.vimeo.com

### Rotary Channels: video.Rotary.org | Rotary's Best Global Stories

### Doing Good & Thank You


<u>Because of You | Thank You | They Won't Give Up | Do Good With Us</u> <u>A Century of Doing Good | Better World | Beautiful Beginning</u> <u>People of Action | Endowment Fund | No Limits | Water</u> <u>Thank You | Transforming the World | Give the Gift | Every Smile</u> Supporting the Foundation | Sustainability | You Are Champions Eradicate Polio Drop to Zero | This Close | Pride Funding | PolioPlus | Polio Free World Why Zero Matters | Faces | Thanks Empty Ward | Rotary Fights Bono (from U2) | Bill Gates

Rotary Peace Centers: A Peace Fellow's Journey: <u>1 · 2 · 3</u> Voices for Peace: <u>Video</u> · Practicing Peace: <u>Video</u>


Use these instructions for downloading Rotary Videos from www.vimeo.com

2017-18 The Rotary Foundation Resource Guide for Zones 25 & 26 (March 2018)









### 4. Committed to transparency. Your Gift: From Start to Finish

Explain our grant stewardship & fiscal responsibility. The Rotary Foundation Cadre of Technical Advisers offers its expertise to assist Rotarians who are planning and implementing projects. It also ensures that Foundation grant funds are used properly and assists the Foundation Trustees in the funding process. Cadre members are Rotarians from around the world who are familiar with the grant program and have technical and professional expertise in one or more of Rotary's areas of focus and financial auditing.

"Program awards were 82 percent of total expenses, while program operations were 9 percent of total expenses. This means 91 percent of the Foundation's expenses directly supported our mission-critical programs and grants." (Annual Report)

The Rotary Foundation was named as the "World's Outstanding

Foundation for 2016" by the Association of Fundraising Professionals. "The Rotary Foundation has received the highest possible score from <u>Charity Navigator</u>, an independent evaluator of transparency. The ratings reflect how efficiently Charity Navigator believes the Foundation will use donations, how well it has sustained programs and services, and its level of commitment to good governance and openness." (Webstory)

Financials • Cadre • CNBC • Influential Nonprofits • Forbes • Chronicle on Philanthropy Investments: Report • Returns • Philosophy • Sheet Funding Model: Guide • Presentation & Notes • Video • Staff • Sheet

### 5. Show donors impact.

Use Rotary tools to share your projects and ideas.

Showcase 🚞	Ideas 🚞
Share successful project stories, photos, and video; report the project's contribution to Rotary's Global Impact.	Find donors, partners and volunteers for your projects. <u>Website</u> • <u>Guides</u> • <u>Video</u> • <u>Questions</u>
Website • Guides • Video • Questions	Four Part Series: <u>Video 1</u> • <u>Video 2</u> • <u>Video 3</u> • <u>Video 4</u>
Brand Center 🚞	Discussion Groups
Create promotional materials with our latest branding tools.	<b>Discussion Groups</b> Share your experiences and ideas with other members.

### 6. Ask others to give.

Regardless of the size of the gift, face to face communication is the most effective method for personal giving discussions. Past Rotary International President Sakuji Tanaka said, "I never lost a friend when I asked them to give to Rotary.'

Contributions to The Rotary Foundation are voluntary and are an investment. Giving to The Rotary Foundation helps support the programs and projects identified, developed and managed by Rotarians all over the world.

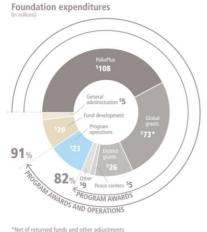
"...Asking your donors to make an investment in your organization that will make an impact on the world is one of the greatest things you can do for a donor. Donors *want* to give. They need to give. Donors experience joy in their lives when they give their money away." ("Serving your Donors Means Asking" By Richard Perry & Jeff Schreifels).



Give the Gift Form • Objections & Responses: Handout | Web Fundraising: 53 Ways to Raise \$1,000 | Suggestions | Web • Event Guide

\*Use the <u>Club Foundation Banner Report</u> to monitor the Annual Fund support by the individuals in your club. You can thank those that have made gifts and share ask the others to give today! (March 2018) 3

2017-18 The Rotary Foundation Resource Guide for Zones 25 & 26





2016 CHARITY NAVIGATOR: 1 RATING

## FUNDRAISING: ROTARY DIRECT

Support Rotary's efforts year round by making a recurring gift. You choose how much, how often (monthly, quarterly or annually) and the method (debit card, credit card or checking account) for giving. Give to the Annual Fund, PolioPlus Fund and/or the areas of focus.

ROTARY DIRE

#### Purpose

You want to give— it's a simple and secure way to make a big impact. Save time, money & lives by signing up for Rotary Direct. Ensure that your contributions go directly to The Rotary Foundation resulting in faster processing.

### **Rotary Direct Toolkit**

Form (US) • Form (Canada) Presentation • FAQ

### Sign Up

- a) **Web:** Select a recurring frequency in Step 2 of the <u>online contribution</u> process under the section titled "\*Frequency (Enroll in Rotary Direct)"
- b) Phone: 866-976-8279
- c) Form: Fax to 847-328-4101
  <u>-Rotary Direct (USA)</u>
  <u>-Rotary Direct (Canada)</u>
  <u>-TRF Contribution Form (123)</u> check the frequency box (monthly, quarterly or annually) under section "3. Contribution Details- Make this a recurring contribution."

#### Frequency

If you choose to make a recurring contribution, you will be registering to make a gift every month, quarter



Signature \_



will be registering to make a gift every month, quarter, or year on the 1st of the month.

**Note:** Processing of quarterly donations occurs in July, October, January, and April. For annual contributions, you may choose the processing month.

#### Modify

To update your recurring giving arrangement, email us at <u>rotarydirect@rotary.org</u> or call +1-866-976-8279. For security reasons, changes to your credit card information should be made by phone rather than email.

#### Acknowledgement

Upon enrollment, new Rotary Direct participants will receive an acknowledgement letter confirming the amount and frequency of their contributions. Each scheduled contribution will be credited to a donor's individual account, Rotary club and district and will be used wisely on quality Rotary projects. Following the close of each calendar year, participants will receive one contribution receipt for all Rotary Direct contributions received during the previous calendar year.

#### Reports

The <u>Club Recognition Summary</u> & <u>Club Foundation Banner</u> reports simply identify Rotary Direct participants. If you need further detail, contact your Annual Giving Officer for a more detailed Rotary Direct report.

## **RECOGNITION:** PAUL HARRIS SOCIETY

The Paul Harris Society (PHS) is an official recognition program of The Rotary Foundation for individuals who personally contribute \$1,000 or more to the Annual Fund, PolioPlus Fund and/or an approved global grant every Rotary year, when financially able. Contributions to the Endowment Fund and Disaster Recovery Funds are <u>not</u> eligible for PHS membership.

We say "when financially able" to allow some wiggle room if an individual is having financial issues one Rotary year that may prevent them from meeting their expressed intent as a PHS member.

#### Join

- 1. Visit the PHS page to join online: www.rotary.org/paulharrissociety
- 2. E-mail <u>RotarySupportCenter@Rotary.org</u> or call +1-866-976-8279
- 3. Use the <u>PHS form</u> which can be faxed to 847-328-5260 or email <u>annualfund@rotary.org</u>

#### **Questions & Resources**

Your <u>District Paul Harris Society Coordinator (PHSC)</u> is the primary contact for your PHS questions and is responsible for providing PHS insignia for members.

#### Acknowledgement

After joining, new PHS members will receive an acknowledgement email confirming their PHS membership from The Rotary Foundation and an email is sent to your District Paul Harris Society Coordinator who provides the PHS recognition to you.

 Paul Harris Society Toolkit \_\_\_\_\_

 Join: Web • Form • Brochure (099) • Advertisement • Your PHSC

 PHS Report: Guide | Recognition: Remarks • Certificate | Your Gift: Handout

 How to: Presentation • Guide • Webinar | Marketing: Guide | FAQ: Handout

 Convention Breakout: Presentation | Slides • Notes



The Trustees approved the Chevron-style recognition pin as the official Paul Harris Society wearable recognition which is given to members in appreciation for their support by their <u>District Paul Harris Society Coordinator</u>. The District Paul Harris Society Coordinator can request more insignia by emailing <u>annualfund@rotary.org</u> with their preferred mailing address and reasonable quantities needed.

#### Reports

The second tab of the <u>Paul Harris Society Report</u> includes PHS join date, donor contact information including email, telephone and mailing address. The second tab is useful for doing email and mail merges (i.e. thank you letters, email reminders, invitations to recognition events, etc.)

**Note:** Donors can see their PHS membership and PHS eligibility on their individual <u>donor history report</u>. The <u>Club Foundation</u> <u>Banner Report</u> also lists PHS membership.

Club	ID	Name	PHS	PHS Join	Rotary	PHS Eligible	PHS Eligible	PHS Eligible	PHS Eligible
			Member	Date	Direct	14-15	13-14	12-13	11-12
Chicago	13245	Paul Harris	Y	1 July 2013	Y	1 July 2015	1 July 2013	1 July 2012	1 July 2011

A "PHS Member" is an individual who has joined the Paul Harris Society and agreed to support the Foundation every Rotary year with a \$1,000 or more contribution to the Annual Fund, PolioPlus Fund and/or an approved global grant, when financially able.

A "PHS Join Date" is the day that Rotary International processed the request to add the PHS member.

"Rotary Direct" is an individual who is participating in Rotary's recurring giving program. An individual's PHS eligibility will populate with a date after their total contributions has reached at least \$1,000 for a given Rotary year.

"PHS Eligibility" tracks an individual's achievement toward PHS recognition during a given Rotary year. The eligibility information provides opportunities for thanking donors, identifying prospective PHS members and sending contribution reminders for current PHS members (who are not giving through Rotary Direct).





5

## **RECOGNITION: INDIVIDUAL DONORS**

The Rotary Foundation welcomes a number of opportunities to show its appreciation to individuals for supporting its grants and programs.

\*Through <u>My Rotary</u>, you can view your <u>Donor History Report</u> which includes your personal contribution history and recognition summary. Request your Donor History Report by emailing <u>RotarySupportCenter@Rotary.org</u>

#### Rotary Foundation Sustaining Member When you give \$100 or more per year to the Annual Fund. **OF** \*Use the <u>Sustaining Member badge stickers (956)</u> to recognize these donors in your club. \*Use the <u>Club Foundation Banner Report</u> to see your Rotary Foundation Sustaining members. Website • Brochure (957) Paul Harris Fellow When you give \$1,000 or more to the Annual Fund, PolioPlus, or an approved Foundation grant. To recognize someone else as a Paul Harris Fellow, you can give that amount in their name. The recognition consists of a certificate and pin. Optional recognition items include a medallion (PHF) for \$15 and a PAUL HARRIS FELLOW Certificate Cover (PHCEN) for \$5. \*Use the <u>Club Recognition Summary</u> to see your Paul Harris Fellows. Rotary 🛞 Presentation Remarks • History of Paul Harris Fellows **Note:** PHFs can be a combination of cash contributions and Foundation recognition points received. Certificate of Appreciation CERTIFICATE OF APPRECIATION Certificate of Appreciation recognition is given to honor a business or organization. Since Paul Harris Fellows are only for individuals, a donor may use their Foundation recognition points to award a business or organization a Certificate of Appreciation. Rotary 🛞 Recognition items commemorate giving at these levels: Multiple Paul Harris Fellow Level +1: 2,000 to 2,999.99 1 sapphire Level +2: 3,000 to 3,999.99 2 sapphires When you give additional gifts of \$1,000 or more . Level +3: 4,000 to 4,999.99 3 sapphires to the Annual Fund, PolioPlus, or an approved Level +4: 5,000 to 5,999.99 4 sapphires Foundation grant. . Level +5: 6,000 to 6,999.99 5 sapphires Level +6: 7,000 to 7,999.99 1 ruby \*Use the Club Recognition Summary to see your Level +7: 8,000 to 8,999.99 2 rubies Level +8: 9,000 to 9,999.99 3 rubies multiple Paul Harris Fellows. Presentation Remarks \* range can be a combination of cash contributions and Foundation recognition points received Paul Harris Society When you give \$1,000 or more annually to the Annual Fund, PolioPlus, or an approved Foundation grant. Learn more about the Paul Harris Society. PAUL HARRIS SOCIETY \*See page 5 in this guide for more on the Paul Harris Society \*Use the Paul Harris Society Report to see your PHS members and their PHS eligibility. Rotary 🛞 Website Brochure (099) Presentation Remarks FAQ Presentation

6

## **RECOGNITION: INDIVIDUAL DONORS**

Major Donor When your cumulative donations reach \$10,000. Major Donors can choose to receive a crystal recognition piece and a Major Donor lapel pin or pendant. *Major Donors are listed on the Major Donor, Arch Klumph and Bequest Society report. <u>Rotary Giving Works Booklet (168)</u> • <u>Form</u> <u>Presentation Remarks</u>	Recognition items commemorate giving at these levels: Level 1: \$10,000 to \$24,999 Level 2: \$25,000 to \$49,999 Level 3: \$50,000 to \$99,999 Level 4: \$100,000 to \$249,999	
Arch Klumph Society When your cumulative donations reach \$250,000. Recognition includes an induction ceremony at the Rotary International headquarters in Evanston, Illinois, USA, and your picture and biography in the Arch Klumph Society interactive gallery. You also receive invitations to society events, along with membership pins and crystals. *AKS members are listed on the Major Donor, Arch Klumph and Bequest Society report. Brochure (308) • Rotary Giving Works Booklet (168)	<ul> <li>Recognition items commemorate giving at these levels:</li> <li>Trustees Circle: \$250,000 to \$499,999</li> <li>Chair's Circle: \$500,000 to \$999,999</li> <li>Foundation Circle: \$1,000,000 to \$2,499,999</li> <li>Platinum Trustees Circle: \$2,500,000 to \$4,999,999</li> <li>Platinum Chair's Circle: \$5,000,000 to \$9,999,999</li> <li>Platinum Chair's Circle: \$5,000,000 to \$9,999,999</li> <li>Platinum Foundation Circle: \$10,000,000 and above</li> </ul>	E Contraction of the second se
Benefactor When you include the Endowment Fund as a beneficiary in \$1,000 or more to the fund outright. Benefactors receive a Rotary or Paul Harris Fellow pin. *Benefactors are listed on the Benefactor Report & identif Brochure (330) • Presentation Remarks	certificate and insignia to wear with a	<section-header><section-header><section-header><section-header><section-header><section-header><section-header><section-header><section-header><section-header><section-header><section-header><section-header><section-header><text><text><text><text></text></text></text></text></section-header></section-header></section-header></section-header></section-header></section-header></section-header></section-header></section-header></section-header></section-header></section-header></section-header></section-header>
Bequest Society         When you give \$10,000 or more via your estate plans.         Bequest Society members are recognized with an         engraved crystal recognition piece and a Bequest Society         pin.         *Bequest Society members are listed on the Major         Donor, Arch Klumph and Bequest Society report.         Brochure (330) • Presentation Remarks         Your Legacy, Rotary's Promise Booklet (824)	Recognition items commemorate giving at these levels:         Level 1: \$10,000 to \$24,999         Level 2: \$25,000 to \$49,999         Level 3: \$50,000 to \$99,999         Level 4: \$100,000 to \$249,999         Level 5: \$250,000 to \$499,999         Level 5: \$250,000 to \$499,999         Level 6: \$500,000 to \$999,999         Level 7: \$1,000,000 to \$2,499,999         Level 8: \$2,500,000 to \$4,999,999         Level 9: \$5,000,000 to \$9,999,999         Level 9: \$5,000,000 to \$9,999,999         Level 10: \$10,000,000 and above	

## **RECOGNITION:** CLUB BANNERS

The Rotary Foundation shows its appreciation to Rotary clubs for supporting our grants and programs.

\*Check out the Club Banner Recognition Guide & visit the Foundation Recognition webpage.

**Note:** As of 2015-16 Rotary year, new club members will <u>not</u> be included in the participation requirements for club banners (excluding the 100% PHF Banner). This includes Rotarians who joined Rotary or transferred from another club during the current Rotary year. However their contributions will be used for per capita calculations.

\*Use the <u>Club Foundation Banner Report</u> to determine if your club will qualify for the following annual recognition banners. Final banner certification is processed by the Foundation following the close of the Rotary year (June 30). Club banners earned for the prior Rotary year are automatically shipped to the sitting district governor in October/November.

<b>100% Foundation Giving Club</b> For clubs where every dues-paying member contributes at least \$25 to The Rotary Foundation, and the average contribution is at least \$100 to any Rotary Foundation gift designation.	Rotary Construction Construction
<b>100% Every Rotarian, Every Year Club</b> For clubs where every active (dues-paying) member contributes at least \$25 to the Annual Fund and the club achieves at least \$100 per capita to the Annual Fund.	Rotary CLUB US\$100 PER CAPITA 100% MEMBER PARTICIPATION
<b>Top Three Per Capita in Annual Fund Giving Club</b> For the three clubs in each district that give the most, per capita, to the Annual Fund. Clubs that give at least \$50 per capita are eligible.	No. 1 Club in District
<ul> <li>100% Paul Harris Society Club</li> <li>For clubs in which every dues-paying member contributes a minimum of \$1,000 to the Annual Fund, PolioPlus, or global grants within a Rotary year.</li> <li>*See page 5 in this guide for more on the Paul Harris Society</li> </ul>	PAUL HARRIS SOCIETY CLUB
<ul> <li>100% Paul Harris Fellow Club</li> <li>For clubs in which all dues-paying members are Paul Harris Fellows. This is a one-time recognition.</li> <li>*Use the Club Recognition Summary to determine if your club will qualify for this recognition; once awarded, the date achieved appears on the top of this report.</li> <li>To obtain this recognition: <ol> <li>A club representative contacts the district governor after determining that all current, duespaying club members are Paul Harris Fellows using the Club Recognition Summary</li> <li>The district governor confirms this achievement by emailing RotarySupportCenter@Rotary.org to request the banner for the club.</li> </ol> </li> <li>Note: This banner is only awarded once to a Rotary club but the intent is that the club will keep their membership at 100% Paul Harris Fellows in future years.</li> <li>Presentation Remarks • 100% Paul Harris Fellow Clubs List</li> </ul>	The Rotary Foundation 100% PAUL HARRIS FELLOW CLUB

## **RECOGNITION:** FOUNDATION RECOGNITION POINTS



Foundation recognition points are awarded to donors who contribute to The Rotary Foundation through the Annual Fund or PolioPlus Fund, or an approved global grant. Donors receive one recognition point for every U.S. dollar contributed to these funds. Contributions to the Endowment Fund are not eligible.

Donors can transfer Foundation recognition points to others to help them qualify as a Paul Harris Fellow or Multiple Paul Harris Fellow. Foundation recognition points belong to the original donor until the donor's death, unless the points are transferred, or until the donor uses them (the surviving spouse of a Major Donor may also use the points).

**Note:** Foundation recognition points do not count towards Paul Harris Society or Major Donor recognition.

### **Paul Harris Fellow Toolkit**

<u>Form</u> • <u>Medallion</u> • <u>Certificate Cover</u> • <u>FAQ</u> • <u>History</u> | Recognition: <u>Web</u> | 100% PHF Clubs: <u>List</u> Presentation Remarks: <u>PHF</u> • <u>Multiple PHF</u> • <u>Paul Harris Society</u> • <u>100% Paul Harris Fellow Club</u>

#### **Transfer Rules & Recognition Requests**

A minimum of 100 Foundation recognition points must be transferred at a time, and each donor must complete and sign their own <u>Recognition and Transfer Request From (102)</u>. The points may not be transferred from individuals to a club or district. Recognition materials are shipped automatically to the club executive secretary/director (or to the club president if this position does not exist in their club) when the new level is achieved. To ship materials somewhere else, complete the "Shipping" section on the Recognition and Transfer Request Form (102) or notify the Rotary Support Center when doing the transfer over the phone.

**Note:** Foundation recognition points may not be transferred from individuals to a club or district. Donors no longer need to be a Paul Harris Fellow themselves before Foundation recognition points are awarded.

- Individual donors are the only ones authorized to transfer recognition points from their individual account. [Individual's Foundation recognition points are listed in the <u>Club Recognition Summary</u> or their Donor History Report]
- Club presidents are the only ones authorized to transfer recognition points from a club account. [Club's Foundation recognition points are listed in the Club Fundraising Analysis]
- District governors are the only ones authorized to transfer recognition points from a district account. [District's Foundation recognition points are listed in the District Fundraising Analysis]

#### Reports

#### **Donor History Report**

Through your My Rotary account, you can view your personal contribution history, recognition amount, and available Foundation recognition points. You can request a copy of your Donor History Report from the Foundation at <u>RotarySupportCenter@Rotary.org</u>

#### Club Recognition Summary


Your club and district leaders can view the online <u>Club Recognition Summary</u>, which includes the recognition amount, tally of recognition points, current Paul Harris Fellow level, and date that level was achieved.

Rotary ID	Name	Club Member	Recognition Amount	Current PHF Level	PHF Date	Foundation Recognition Pts Available	Last Contribution		Rotary Direct
132457	Paul Harris	Y	2,266	PHF +1	Jan- 2013	1,500	July 2013 AF-SHARE	Y	
428413	Arch Klumph	Y	9,000 *	PHF +8	May-2014	11,897	May 2014 AF-SHARE	Y	Y

**Recognition amount** reflects the total Paul Harris Fellow recognition you have accumulated through your personal contributions plus all recognition points you've been given by other individuals, clubs, or districts. Recognition points given to you do not count toward Major Donor recognition. The maximum amount that can be shown on the <u>Club</u> <u>Recognition Summary</u> report is 9,000; the "+" sign indicates that the actual amount exceeds the 9,000-point maximum.

Foundation Recognition Pts Available reflects points you have accumulated through personal outright giving to the Foundation. All points listed can be transferred to other individuals for Paul Harris Fellow recognition.

## **REPORTS: USING FOUNDATION REPORTS**



## Using the Club Recognition Summary Guide



## **CLUB FOUNDATION BANNER REPORT**

FOR ROTARY YEAR: 2015-16

Evanston	Lightho	ouse, IL, United St	ates	_			_		_	_	
District:	6440	TRF Giving Rotarians:	32	A Sustai	ning Member Rotari	ans: 21	в	PHS Members Rotarians: 3	C 2015-16 Annual	Fund Per Capita:	\$118.57
Club ID:	22901	Non-TRF Giving Rotarians:	33	· · · ·	Non-Sustaining Men Rotari			Rotary Direct Rotarians: 10	D 2015-16 Ave	erage TRF Giving:	\$147.55
Rotary ID		Name		Club Member on 29-Mar-16	TRF Giving Achieved 2015-16	EREY A 2014		Sustaining Member Achieved 2015-16	Sustaining Member Achieved 2014-15	Paul Harris Society Member	
8341004	Abrams	, Arthur		Y		22-Ma	/-2015		22-May-2015		Y
1879671	Allen, Jo	hn +		N	30-Dec-2015 E	03-Aug	-2014	30-Dec-2015	03-Aug-2014	Y	
9391011	Barker,	Benjamin		Н							
				G						-	

## Using the Club Foundation Banner Report Guide



## MONTHLY CONTRIBUTION REPORT

	For J	uly throug	gh June (20 <sup>-</sup>	13 - 2014)	A						(In US	6 Dollars)
		Number	Annual	Goal %	AF Per	Annual	Fund	Other F	unds	Endowment	Fund	Total
Club No	Name	of Members	Fund Goal Amount	Achieved	Capita	Month	YTD	Month	YTD	Month	YTD	
District	:9999											
9999	District 9999 Contributions	0	\$0.00	0%	\$0.00	\$0.00	\$242.24	\$0.00	\$3,000.00	\$0.00	\$0.00	\$3,242.24
1234	Small Town, IL, United States	24	\$3,700.00	120%	\$185.21	\$875.00	\$4,445.00	\$0.00	\$4,000.00	\$0.00	\$0.00	\$8,445.00
6789	Big City, IL, United States	27	\$4,500.00	89%	\$148.11	\$25.00	\$3,998.85	\$0.00	\$505.00	\$0.00	\$0.00	\$4,503.85
	В	С			D			E	E	F		G

## Using the Monthly Contribution Report Guide

## **REPORTS:** FUNDRAISING REPORTS

### Click on the report name to access the user guide (if available.)

Report	Information Available	Access	Format	Location
<u>Donor</u> <u>History</u>	<ul> <li>Provides a comprehensive breakdown of a donor's transactions (contributions, Foundation recognition point transfers in/out, commitments and recognition)</li> <li>*Use to reconcile contributions/recognition issues</li> </ul>	individual	PDF	My Rotary Support Center
Club	Provides eligibility dates achieved for club banner recognition	club	PDF	My Rotary
<u>Foundation</u> <u>Banner</u>	for current Rotary year, lists PHS membership & Rotary Direct donors	district	Excel	Support Center
Club Even draiging	• Provides a 5 Rotary year of Annual Fund goals, giving and	club	PDF	My Rotary
Fundraising Analysis	<ul><li>recognition</li><li>*Use for goal setting</li></ul>	district		Support Center
<u>Club</u> <u>Recognition</u> <u>Summary</u>	• Provides club member's Paul Harris Fellow level, recognition amount, Foundation recognition points available, Rotary Direct donors, benefactors, last contribution date & designation.	club	PDF	My Rotary Support
	<ul> <li>Indicates 100% Paul Harris Fellow Club achievement and date along with the club's all-time Foundation giving</li> </ul>	district	Excel	Center
Monthly	Provides contribution information by club for Annual Fund,		PDF	My Rotary
<u>Contribution</u> <u>Report</u>	Other Funds (global grants & PolioPlus) & Endowment Fund <ul> <li>*Use to identify non-contributing clubs</li> </ul>	district	Excel	Support Center
<u>Paul Harris</u> <u>Society</u>	<ul> <li>Provides PHS membership with PHS join date, &amp; a 4 Rotary year history of PHS eligibility</li> </ul>	club	Excel	My Rotary
<u>Report</u>	<ul> <li>Includes tab with donor contact information including email, telephone and mailing address.</li> <li>*Learn about the Paul Harris Society on page 5</li> </ul>	district	PDF	Support Center
Foundation Banner Recognition Status	<ul> <li>Provides progress toward club banner recognitions (100 % Every Rotarian, Every Year Club, 100% Foundation Giving Club, Annual Fund Top 3 Per Capita) for a Rotary year</li> <li>*Lists the percentage of participation by club for EREY &amp; Foundation Giving recognition</li> <li>*Banner recipients listed in this report may fluctuate throughout the Rotary year due to changes in membership and additional or redistributed contributions. Final certification is processed by The Rotary Foundation following the close of the Rotary year.</li> </ul>	district	PDF Excel	My Rotary (only district leadership) Support Center
District Fundraising Analysis	<ul> <li>Provides a 5 Rotary year dashboard for district giving to the Annual Fund, PolioPlus, Endowment Fund and Total Giving</li> <li>Lists all-time recognition for Paul Harris Fellow, Benefactor, Bequest Society and Major Donor data</li> <li>Provides five Rotary years of Paul Harris Fellow, Benefactor, Bequest Society, Major Donors, Major Gifts, EREY, Sustaining Member and Paul Harris Society eligible data</li> <li>Lists number of total endowed funds and their market value</li> </ul>	district	PDF	My Rotary (only district leadership) Support Center
Recognition	Provides lists of Bequest Society, Major Donor and Arch	club	PDF	My Rotary
Report	<ul> <li>Klumph Society members with their recognition date achieved</li> <li>Report includes two additional tabs with mailing address</li> <li>*Use excel version for mail merge for invitations</li> </ul>	district	Excel	Support Center
<u>Program</u>	<ul> <li>Provides a list of current and past program participants</li> </ul>		PDF	My Rotary
<u>Participants</u> <u>&amp; Alumni</u>	associated to a particular district; three tabs provide information individuals residing, hosted and sponsored by a district.	district	Excel	Support Center

## **REPORTS:** MY ROTARY & ROTARY CLUB CENTRAL

## My Rotary 🚞

Find everything you need to conduct your Rotary business

Note: The desktop version of the site needs to be viewed on modern browsers – Internet Explorer 9 or higher, Chrome, Firefox and Safari.

<u>Guides</u> • <u>Tips</u> • <u>Webinar</u> • <u>FAQ</u> | Learning Center: <u>Video</u> Delegation: <u>Guide</u> • <u>Questions</u>

Resources

Questions Club & District Support Find your representative

#### Rotary Club Central 🗀 Helps clubs monitor their membership initiatives, service activities, and Foundation giving **Ouestions** Resources Rotary Club Central: Video | Foundation Reports for Officer Videos: Club • District **Rotary Support Center** How to Guides: • Accessing RCC • View Information • Record Service Activities 866-976-8279 Set a Goal • Report Progress on a Goal RotarySupportCenter@Rotary.org **Club Member Club, District & Zone Leader To Access Rotary Club Central** Task $\mathbf{\nabla}$ $\mathbf{\nabla}$ click "My Rotary" $\rightarrow$ see "My Club Snapshot" box on left, View Goals see Rotary Club Central below, click "View Goals" below $\mathbf{N}$ **Edit Goals**

### Rotary Foundation Reports 🚞

Foundation Reports Videos: Club Officers • District Officers

\*To access reports click on "My Rotary" → click on "The Rotary Foundation" → click on "Foundation Reports" Adding Officers: <u>Club Guide</u> • <u>District Guide</u>

		Clu		District	Zone
Reports .	Available	Member	Leader	Leader	Leader
• <u>Donor History Report</u>		$\checkmark$	$\checkmark$	$\checkmark$	$\checkmark$
Club Reports • Benefactor Report • <u>Club Recognition Summary</u> • <u>Club Foundation Banner Report</u> • Major Donor, Arch Klumph & Bequest Society Report • Club Fundraising Analysis • <u>Paul Harris Society Report</u>	District Reports • <u>Monthly Contribution Report</u> • PolioPlus Report • <u>District Fundraising Analysis</u>				
•Available DDF by District, Termed/E Availability Report, Endowed Fund U Recognition Status Report, <u>District Fu</u> Officer Giving Report & Incoming Clu	pdate, Foundation Banner Indraising Analysis, Current Club				$\checkmark$

**Note:** Club treasurers, Foundation chairs & Membership chairs gain access after the current President or Secretary/Executive Secretary add them through their "My Rotary"  $\rightarrow$  "Manage"  $\rightarrow$  "Club Administration"  $\rightarrow$  "Add/edit/remove club officers."

Additional District Report: <u>TRF District Profiles</u> (not available through My Rotary)

\*To request a Foundation report e-mail <u>RotarySupportCenter@Rotary.org</u> or call +1-866-976-8279

## **RESOURCES:** HYPERLINKS

### Click the folder image ( $\Box$ ) to access the folder filled with <u>Foundation resources</u>.

Foundation Basics	Contribution & Forms 🚞
Foundation: <u>Reference Guide (219)</u> • <u>Presentation</u>	Donor History Report: <u>Guide</u>   Matching Gifts: <u>Web</u> • <u>FAQ</u>
Annual: <u>Report (187)</u> • <u>Fact (159)</u>   Operations: <u>Report</u>	Rotary Direct: <u>Form (US)</u> • <u>Form (Canada)</u> • <u>FAQ</u> • <u>Presentation</u>
Publications: <u>List</u> • Newsletters: <u>Subscribe</u>	Contribution (123): <u>Form</u> • <u>Web</u>   Give the Gift: <u>Form</u> • <u>Web</u>
Annual Giving 🚞	Multiple Donor (094): <u>Form</u> • <u>How to generate</u>
Annual Fund: Web • Brochure (957) • Presentation	Paul Harris Society: <u>Form</u>   IRA Transfer: <u>Form   Web   Visions</u>
Doing Good: <u>Video</u> • <u>Advertisements</u>   Banners: <u>Guide</u>	Ways to Give: <u>Brochure (173)</u> • <u>Web</u>   Memorial & Tribute: <u>Form</u>
Foundation Minutes: Thoughts • Messages	Gift Acceptance Policy: <u>Manual</u>   Objections & Responses: <u>Handout</u> • <u>Web</u>
Sustaining Member: <u>Stickers (956)</u> • Proud Donor: <u>Logo</u>	on Acceptance Foncy. <u>Manuar</u>   Objections & Responses. <u>Inandour</u> - <u>Web</u>
Planned & Major Giving 🚞	Finance, Investments & Funding Model
Major Gifts: <u>Brochure (168)</u> • <u>Booklet</u> • <u>Presentation</u>	Finance: <u>Web</u>   Investments: <u>Report</u> • <u>Returns</u> • <u>Philosophy</u> • <u>Sheet</u>
Endowment Fund: <u>Designations</u> • <u>Named Funds</u> • <u>Report</u>	Funding Model: <u>Guide</u> • <u>Presentation</u> & <u>Notes</u> • <u>Video</u> • <u>Staff</u> • <u>Sheet</u>
Planned Giving: Web • Guide • Language • Postcard • Advert	Recognition & Forms 🚞
Bequest: Web • Brochure (330) • Booklet • Donor Stories	Recognition: Web   Banners: Guide   Rotary Citation: Website
Arch Klumph Society: <u>Brochure (308)</u>	Paul Harris Fellow: <u>Form</u> • <u>FAQ</u> • <u>History</u> • <u>Medallion</u> Major Donor: <u>Form</u>   Recognition Replacement: <u>Form</u>
Donor Advised Fund: <u>Handout</u> • <u>Circular (382)</u> • <u>Log In</u>	Global Rewards 🗋 & Rotary Credit Card 🗋
Gift & Estate Planning Program: <u>Guide</u> • <u>Webinar</u> • <u>Slides</u>	Rewards: Web • Sheet • Video • Staff   Rotary Credit Card: USA • Canada
Paul Harris Society 🚞	Alumni 🗀
Paul Harris Society         Join: Web • Form • Brochure (099) • Your PHSC	Alumni: <u>Web</u> • <u>Newsletter</u> • <u>Questions</u> • <u>Presentation</u> • <u>Pin</u>
Join: <u>Web</u> • <u>Form</u> • <u>Brochure (099)</u> • <u>Your PHSC</u> How to: <u>Presentation</u> • <u>Guide</u> • <u>Webinar</u>   FAQ: <u>Handout</u>	Alumni: <u>Web</u> • <u>Newsletter</u> • <u>Questions</u> • <u>Presentation</u> • <u>Pin</u> Engagement • <u>FAQ</u> • <u>Reports</u> • <u>Facebook</u> • <u>LinkedIn</u> • <u>Map</u>
Join: <u>Web</u> • <u>Form</u> • <u>Brochure (099)</u> • <u>Your PHSC</u>	Alumni: <u>Web</u> • <u>Newsletter</u> • <u>Questions</u> • <u>Presentation</u> • <u>Pin</u>
Join: <u>Web</u> • <u>Form</u> • <u>Brochure (099)</u> • <u>Your PHSC</u> How to: <u>Presentation</u> • <u>Guide</u> • <u>Webinar</u>   FAQ: <u>Handout</u> Recognition: <u>Remarks</u> • <u>Certificate</u>   Reports: <u>Guide</u>	Alumni: <u>Web</u> • <u>Newsletter</u> • <u>Questions</u> • <u>Presentation</u> • <u>Pin</u> <u>Engagement</u> • <u>FAQ</u> • <u>Reports</u> • <u>Facebook</u> • <u>LinkedIn</u> • <u>Map</u>
Join: <u>Web</u> • <u>Form</u> • <u>Brochure (099)</u> • <u>Your PHSC</u> How to: <u>Presentation</u> • <u>Guide</u> • <u>Webinar</u>   FAQ: <u>Handout</u> Recognition: <u>Remarks</u> • <u>Certificate</u>   Reports: <u>Guide</u> <u>End Polio Now: Brochure (944)</u> • <u>Poster (941)</u> • <u>Video</u> • <u>Web</u>	Alumni: <u>Web</u> • <u>Newsletter</u> • <u>Questions</u> • <u>Presentation</u> • <u>Pin</u> <u>Engagement</u> • <u>FAQ</u> • <u>Reports</u> • <u>Facebook</u> • <u>LinkedIn</u> • <u>Map</u> Associations: <u>Map</u> • <u>FAQ</u>   Peace Fellows: <u>Map</u> <b>Dio Now</b> <i>This Close</i> : <u>Video</u> • <u>Advertisements</u> • <u>Gallery</u>
Join: <u>Web</u> • <u>Form</u> • <u>Brochure (099)</u> • <u>Your PHSC</u> How to: <u>Presentation</u> • <u>Guide</u> • <u>Webinar</u>   FAQ: <u>Handout</u> Recognition: <u>Remarks</u> • <u>Certificate</u>   Reports: <u>Guide</u> <u>End Polio Now: Brochure (944)</u> • <u>Poster (941)</u> • <u>Video</u> • <u>Web</u> <u>Sheet</u> • <u>Infographic</u> • <u>Take Action</u> • <u>Facebook</u> • <u>Guide</u> • <u>Pins</u>	Alumni: Web • Newsletter • Questions • Presentation • Pin Engagement • FAQ • Reports • Facebook • LinkedIn • Map Associations: Map • FAQ   Peace Fellows: Map <b>Dio Now</b> This Close: Video • Advertisements • Gallery Advocacy: Flyer (943) • Global Outlook (703) • Webinar
Join: <u>Web • Form • Brochure (099) • Your PHSC</u> How to: <u>Presentation • Guide • Webinar</u>   FAQ: <u>Handout</u> Recognition: <u>Remarks • Certificate</u>   Reports: <u>Guide</u> End Polio Now: <u>Brochure (944) • Poster (941) • Video • Web</u> <u>Sheet • Infographic • Take Action • Facebook • Guide • Pins</u> The Plus in Polio Plus: <u>Guide • Fact Sheet</u>	Alumni: Web • Newsletter • Questions • Presentation • Pin Engagement • FAQ • Reports • Facebook • LinkedIn • Map Associations: Map • FAQ   Peace Fellows: Map <b>Dio Now</b> This Close: Video • Advertisements • Gallery Advocacy: Flyer (943) • Global Outlook (703) • Webinar Global Eradication Initiative: Web • Requirements • Plan
Join: <u>Web</u> • <u>Form</u> • <u>Brochure (099)</u> • <u>Your PHSC</u> How to: <u>Presentation</u> • <u>Guide</u> • <u>Webinar</u>   FAQ: <u>Handout</u> Recognition: <u>Remarks</u> • <u>Certificate</u>   Reports: <u>Guide</u> End Polio Now: <u>Brochure (944)</u> • <u>Poster (941)</u> • <u>Video</u> • <u>Web</u> <u>Sheet</u> • <u>Infographic</u> • <u>Take Action</u> • <u>Facebook</u> • <u>Guide</u> • <u>Pins</u> The Plus in Polio Plus: <u>Guide</u> • <u>Fact Sheet</u> Lighting: <u>Guide</u>   Media: <u>Web</u>   Endgame: <u>Prezi</u>	Alumni: Web • Newsletter • Questions • Presentation • Pin Engagement • FAQ • Reports • Facebook • LinkedIn • Map Associations: Map • FAQ   Peace Fellows: Map <b>Dio Now</b> This Close: Video • Advertisements • Gallery Advocacy: Flyer (943) • Global Outlook (703) • Webinar Global Eradication Initiative: Web • Requirements • Plan Polio Survivors & Associates: RAG • Brochure
Join: <u>Web • Form • Brochure (099) • Your PHSC</u> How to: <u>Presentation • Guide • Webinar</u>   FAQ: <u>Handout</u> Recognition: <u>Remarks • Certificate</u>   Reports: <u>Guide</u> End Polio Now: <u>Brochure (944) • Poster (941) • Video • Web</u> <u>Sheet • Infographic • Take Action • Facebook • Guide • Pins</u> The Plus in Polio Plus: <u>Guide • Fact Sheet</u> Lighting: <u>Guide</u>   Media: <u>Web</u>   Endgame: <u>Prezi</u> <b>Gr</b>	Alumni: Web • Newsletter • Questions • Presentation • Pin Engagement • FAQ • Reports • Facebook • LinkedIn • Map Associations: Map • FAQ   Peace Fellows: Map <b>Dio Now</b> This Close: Video • Advertisements • Gallery Advocacy: Flyer (943) • Global Outlook (703) • Webinar Global Eradication Initiative: Web • Requirements • Plan Polio Survivors & Associates: RAG • Brochure <b>Pants</b>
Join: <u>Web</u> • <u>Form</u> • <u>Brochure (099)</u> • <u>Your PHSC</u> How to: <u>Presentation</u> • <u>Guide</u> • <u>Webinar</u>   FAQ: <u>Handout</u> Recognition: <u>Remarks</u> • <u>Certificate</u>   Reports: <u>Guide</u> End Polio Now: <u>Brochure (944)</u> • <u>Poster (941)</u> • <u>Video</u> • <u>Web</u> <u>Sheet</u> • <u>Infographic</u> • <u>Take Action</u> • <u>Facebook</u> • <u>Guide</u> • <u>Pins</u> The Plus in Polio Plus: <u>Guide</u> • <u>Fact Sheet</u> Lighting: <u>Guide</u>   Media: <u>Web</u>   Endgame: <u>Prezi</u>	Alumni: Web • Newsletter • Questions • Presentation • Pin Engagement • FAQ • Reports • Facebook • LinkedIn • Map Associations: Map • FAQ   Peace Fellows: Map <b>Dio Now</b> This Close: Video • Advertisements • Gallery Advocacy: Flyer (943) • Global Outlook (703) • Webinar Global Eradication Initiative: Web • Requirements • Plan Polio Survivors & Associates: RAG • Brochure <b>Pants</b> Areas of Focus: Guide (965) • Policy Statement • Staff
Join: Web • Form • Brochure (099) • Your PHSC How to: Presentation • Guide • Webinar   FAQ: Handout Recognition: Remarks • Certificate   Reports: Guide End Polio Now: Brochure (944) • Poster (941) • Video • Web Sheet • Infographic • Take Action • Facebook • Guide • Pins The Plus in Polio Plus: Guide • Fact Sheet Lighting: Guide   Media: Web   Endgame: Prezi Grants: Handout • Manual • Presentation • Terms • Staff • Resources	Alumni: Web • Newsletter • Questions • Presentation • Pin         Engagement • FAQ • Reports • Facebook • LinkedIn • Map         Associations: Map • FAQ   Peace Fellows: Map <b>Dio Now</b> This Close: Video • Advertisements • Gallery         Advocacy: Flyer (943) • Global Outlook (703) • Webinar         Global Eradication Initiative: Web • Requirements • Plan         Polio Survivors & Associates: RAG • Brochure <b>ants</b> Peace: Video • Guide (965) • Policy Statement • Staff         Peace: Video • Guide • Presentation • RAG • Infographic • Sheet
Join: Web • Form • Brochure (099) • Your PHSC How to: Presentation • Guide • Webinar   FAQ: Handout Recognition: Remarks • Certificate   Reports: Guide End Polio Now: Brochure (944) • Poster (941) • Video • Web Sheet • Infographic • Take Action • Facebook • Guide • Pins The Plus in Polio Plus: Guide • Fact Sheet Lighting: Guide   Media: Web   Endgame: Prezi Grants: Handout • Manual • Presentation • Terms • Staff • Resources District: Video • Scholarship   Global: Guide • Video • Success Scholarship • Process • Presentation • Reporting • Tips Online Fair for Grants: District Web • Global Web	Alumni: Web • Newsletter • Questions • Presentation • Pin         Engagement • FAQ • Reports • Facebook • LinkedIn • Map         Associations: Map • FAQ   Peace Fellows: Map <b>olio Now</b> This Close: Video • Advertisements • Gallery         Advocacy: Flyer (943) • Global Outlook (703) • Webinar         Global Eradication Initiative: Web • Requirements • Plan         Polio Survivors & Associates: RAG • Brochure <b>ants a</b> Areas of Focus: Guide (965) • Policy Statement • Staff         Peace: Video • Guide • Presentation • RAG • Infographic • Sheet         Disease Prevention: Video • Presentation • RAG • Infographic • Sheet
Join: Web • Form • Brochure (099) • Your PHSC How to: Presentation • Guide • Webinar   FAQ: Handout Recognition: Remarks • Certificate   Reports: Guide End Polio Now: Brochure (944) • Poster (941) • Video • Web Sheet • Infographic • Take Action • Facebook • Guide • Pins The Plus in Polio Plus: Guide • Fact Sheet Lighting: Guide   Media: Web   Endgame: Prezi Grants: Handout • Manual • Presentation • Terms • Staff • Resources District: Video • Scholarship   Global: Guide • Video • Success Scholarship • Process • Presentation • Reporting • Tips Online Fair for Grants: District Web • Global Web Vocational Training Teams: Guide • Fact Sheet • Video	Alumni: Web • Newsletter • Questions • Presentation • Pin         Engagement • FAQ • Reports • Facebook • LinkedIn • Map         Associations: Map • FAQ   Peace Fellows: Map <b>Dio Now</b> This Close: Video • Advertisements • Gallery         Advocacy: Flyer (943) • Global Outlook (703) • Webinar         Global Eradication Initiative: Web • Requirements • Plan         Polio Survivors & Associates: RAG • Brochure <b>ants C</b> Areas of Focus: Guide (965) • Policy Statement • Staff         Peace: Video • Guide • Presentation • RAG • Infographic • Sheet         Disease Prevention: Video • Presentation • RAG • Infographic • Sheet         Water: Video • Guide • Presentation • RAG • Infographic • Sheet
Join: Web • Form • Brochure (099) • Your PHSC How to: Presentation • Guide • Webinar   FAQ: Handout Recognition: Remarks • Certificate   Reports: Guide End Polio Now: Brochure (944) • Poster (941) • Video • Web Sheet • Infographic • Take Action • Facebook • Guide • Pins The Plus in Polio Plus: Guide • Fact Sheet Lighting: Guide   Media: Web   Endgame: Prezi Grants: Handout • Manual • Presentation • Terms • Staff • Resources District: Video • Scholarship   Global: Guide • Video • Success Scholarship • Process • Presentation • Reporting • Tips Online Fair for Grants: District Web • Global Web Vocational Training Teams: Guide • Fact Sheet • Video Scholarships: Presentation • Sheet • Flier • Orientation • Tips	Alumni: Web • Newsletter • Questions • Presentation • Pin         Engagement • FAQ • Reports • Facebook • LinkedIn • Map         Associations: Map • FAQ   Peace Fellows: Map <b>Dio Now</b> This Close: Video • Advertisements • Gallery         Advocacy: Flyer (943) • Global Outlook (703) • Webinar         Global Eradication Initiative: Web • Requirements • Plan         Polio Survivors & Associates: RAG • Brochure <b>ants a</b> Areas of Focus: Guide (965) • Policy Statement • Staff         Peace: Video • Guide • Presentation • RAG • Infographic • Sheet         Disease Prevention: Video • Presentation • RAG • Infographic • Sheet         Water: Video • Guide • Presentation • RAG • Infographic • Sheet         Econ Develop.: Guide • Video • Presentation • RAG • Infographic • Sheet
Join: Web • Form • Brochure (099) • Your PHSC How to: Presentation • Guide • Webinar   FAQ: Handout Recognition: Remarks • Certificate   Reports: Guide End Polio Now: Brochure (944) • Poster (941) • Video • Web Sheet • Infographic • Take Action • Facebook • Guide • Pins The Plus in Polio Plus: Guide • Fact Sheet Lighting: Guide   Media: Web   Endgame: Prezi Grants: Handout • Manual • Presentation • Terms • Staff • Resources District: Video • Scholarship   Global: Guide • Video • Success Scholarship • Process • Presentation • Reporting • Tips Online Fair for Grants: District Web • Global Web Vocational Training Teams: Guide • Fact Sheet • Video Scholarships: Presentation • Sheet • Flier • Orientation • Tips Sustainability: Guide • Video • Six Steps • Sheet	Alumni: Web • Newsletter • Questions • Presentation • Pin         Engagement • FAQ • Reports • Facebook • LinkedIn • Map         Associations: Map • FAQ   Peace Fellows: Map <b>olio Now</b> This Close: Video • Advertisements • Gallery         Advocacy: Flyer (943) • Global Outlook (703) • Webinar         Global Eradication Initiative: Web • Requirements • Plan         Polio Survivors & Associates: RAG • Brochure <b>Pants A</b> reas of Focus: Guide (965) • Policy Statement • Staff         Peace: Video • Guide • Presentation • RAG • Infographic • Sheet         Disease Prevention: Video • Presentation • RAG • Infographic • Sheet         Water: Video • Guide • Presentation • RAG • Infographic • Sheet         Econ Develop.: Guide • Video • Presentation • RAG • Infographic • Sheet         Maternal & Child Health: Video • Presentation • RAG • Infographic • Sheet
Join: Web • Form • Brochure (099) • Your PHSC How to: Presentation • Guide • Webinar   FAQ: Handout Recognition: Remarks • Certificate   Reports: Guide End Polio Now: Brochure (944) • Poster (941) • Video • Web Sheet • Infographic • Take Action • Facebook • Guide • Pins The Plus in Polio Plus: Guide • Fact Sheet Lighting: Guide   Media: Web   Endgame: Prezi Grants: Handout • Manual • Presentation • Terms • Staff • Resources District: Video • Scholarship   Global: Guide • Video • Success Scholarship • Process • Presentation • Reporting • Tips Online Fair for Grants: District Web • Global Web Vocational Training Teams: Guide • Fact Sheet • Video Scholarships: Presentation • Sheet • Flier • Orientation • Tips	Alumni: Web • Newsletter • Questions • Presentation • Pin         Engagement • FAQ • Reports • Facebook • LinkedIn • Map         Associations: Map • FAQ   Peace Fellows: Map <b>Dio Now</b> This Close: Video • Advertisements • Gallery         Advocacy: Flyer (943) • Global Outlook (703) • Webinar         Global Eradication Initiative: Web • Requirements • Plan         Polio Survivors & Associates: RAG • Brochure <b>ants a</b> Areas of Focus: Guide (965) • Policy Statement • Staff         Peace: Video • Guide • Presentation • RAG • Infographic • Sheet         Disease Prevention: Video • Presentation • RAG • Infographic • Sheet         Water: Video • Guide • Presentation • RAG • Infographic • Sheet         Econ Develop.: Guide • Video • Presentation • RAG • Infographic • Sheet

### Rotary Peace Centers 🚞

 Application: Video
 • Web
 • FAQ
 • Tips
 • Recruiting
 • Press Release
 A Peace Fellow's Journey: Part 1
 • Part 2
 • Part 3

 Peace Centers: Web
 • Presentation
 • Map & Using Map Webinar
 • Newsletter
 • Brochure (084)
 • Guide (085)
 • Logo
 • Pins (089)

 Support: Web
 • Making Peace a Reality (850)
 • Tie
 • Scarf | Peacebuilder District: Flyer | Social Media: Facebook
 • Blogs

### Manuals

**Foundation:** Club Committee: <u>Manual (226E)</u> • District Committee: <u>Manual (300)</u> • Seminar: <u>Manual (438)</u> • Grant Mgmt: <u>Manual</u> Lead Your District: Committee: <u>Manual (249)</u> • Train: <u>Manual (246)</u> • Club Pres: <u>Manual (222)</u> • AG: <u>Manual (244)</u> • DG: <u>Manual (233)</u> Code of Policies: <u>Manual</u> • Procedure: <u>Manual (035)</u> • Rotary E-Clubs: <u>Manual</u> • Trainers Resources: <u>Web</u> • Event Planning: <u>Manual (216)</u>

## **RESOURCES:** ZONE FOUNDATION TEAM ROTARIANS



## **RESOURCES:** WORLD HEADQUARTERS STAFF

	Rotary Support Center					
	Answers Rotary Questions   Provides Reports					
	<b>Telephone:</b> 866-9ROTARY (866-976-8279)					
	Email: <u>RotarySupportCenter@Rotary.org</u> Fax: 847-328-4101					
	Hours: Monday through Friday from 8 a.m. to 5 p.m. Central Time					
	My Rotary • Contributions • Refunds • Corrections • Redistributions					
Questions	All Paul Harris Fellow Issues • <u>Foundation Recognition Points</u> • Recognition Items					
	One Rotary Center Visits and Tours					
Services	Enroll in <u>Rotary Direct</u> - Join the <u>Paul Harris Society</u> - Make a Contribution Over the Phone					
	Donor History Report • Club Fundraising Analysis • Paul Harris Fellow Report					
Reports	Monthly Contribution Report • Club Foundation Banner Report • Club Recognition Summary					
	District Fundraising Analysis • PolioPlus Report • Paul Harris Society Report • Banner Report					
	Recognition Report for Bequest Society, Major Donor & AKS • <u>Alumni Reports</u>					

Publication Order Services Multimedia   Publications   Supplies				
Web: shop.rotary.org Telephone: 847-866-4600 Fax: 847-866-3276 Email: shop.rotary@rotary.org				
Publications: List         Hours: Monday through Friday from 8:30 a.m. to 4:30 p.m. Central Time				
Club & District Support Rotary Club Central   My Rotary   Find Staff Representative		Membership Website   <u>Guide</u>		
James Damato Senior Supervisor 847-866-3405 james.damatojr@rotary.org		Sophie Dangerfield Associate Officer 847-424-5220 <u>sophie.dangerfield@rotary.org</u>	Nicole Jones Senior Regional Membership Officer 847-866-3407 <u>nicole.jones@rotary.org</u>	
End Polio Now Handles <u>fundraising</u> questions		<b>PolioPlus</b> Handles <u>program</u> questions	SHARE District Designated Funds (DDF)	Rotary Peace Centers Handles program questions
Clare Monroe PolioPlus Campaign Specialist 847-424-5244 <u>clare.monroe@rotary.org</u>		David Green PolioPlus Coordinator 847-866-3348 <u>polioplus@rotary.org</u>	Steve Lyons SHARE Supervisor 847-866-3362 <u>steve.lyons@rotary.org</u>	rotarypeacecenters@rotary.org
<b>Rotary Alumni</b> Assists with program questions		Areas of Focus	Recognition	
		Managers Consults about project design, new initiatives and grants	Assists with Major Donor recognition <u>Form</u>	Assists with Benefactor & Bequest Society recognition
	<u>alumni@rotary.org</u>	Staff Contact List	majordonorcoord@rotary.org	g <u>bbs@rotary.org</u>
Zone	District & Global Grants Handles <u>Rotary grants</u> <u>Web   Staff   Resources</u>	Major GivingProvides options for major giftsBrochure (168)   PresentationMajor Gifts Major Impact	Planned Giving Handles Life Income Agreements, Donor Advised Fund and testamentary gifts <u>Web</u>	
25	Renée Reiling Regional Grants Officer 847-866-3314 <u>renee.reiling@rotary.org</u>	Elizabeth Cruft-Anderson Senior Major Gifts Officer 847-866-3074 or 503-744-0865 elizabeth.cruft-anderson@rotary.c		Steven Solomon Senior Annual Giving Officer 847-866-3195
26	Cecelia Walter Regional Grants Officer 847-424-5266 <u>cecelia.walter@rotary.org</u>	Beth Garrow Major Gifts Officer 847-866-3034 or 630-207-6979 <u>beth.garrow@rotary.org</u>	mitch.ashley@rotary.org	steven.solomon@rotary.org